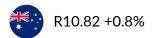
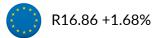
HOF Wool Market Report



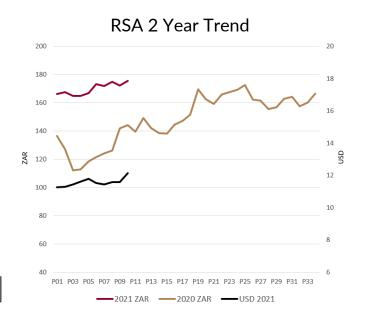






MICRON	AUS ZAR	RSA ZAR	RSA RWS	RWS PREMIUM
17.0	271.04	280.00 ↑	310.00 ↑	10.7%
18.0	233.71	232.00	269.00 ↑	15.9%
18.5	207.20	208.00	245.00 ↑	17.8%
19.0	185.56	187.00 ↑	222.00 ↑	18.7%
19.5	166.09	168.00 ↑	203.00 ↑	20.8%
20.0	147.15	150.00 ↑	186.00 ↑	24.0%
20.5	143.63	146.00 ↑	179.00 ↑	22.6%
21.0	140.02	141.00	175.00 ↑	20.7%
22.0	135.79	138.00 ↑	168.00 ↑	21.7%

WHITE WOOL MARKET INDICATOR	22.0 MIC	117.00	23.0 MIC	109.00
MARKET INDICATOR	22.0 11110	117.00	20.011110	107.00



Cape Wools Market Report R166.78 c/kg clean

+2.2% Since Last Sale

18 MICRON	
R242.71	
↑+0.8%	
Since Last Sale	

19 MICRON	
R208.96 ↑+4.1% Since Last Sale	

20 MICRON R166.99 ↑ +4.5% Since Last Sale

21 MICRON R164.34 ↑ +4.6% Since Last Sale

22 MICRON R137.79 ↑+2.4% Since Last Sale

23 MICKON
R140.38
<u></u> +3.0%
Since Last Sale
1+3.0% Since Last Sale

NOTE: All certified and non-Certified wool included in avg. ;	per micron
---	------------

Buyers List	CAT10	% Share	Bales (YTD)
Lempriere SA	2 081	26.00%	10 658
Modiano SA	1 995	24.92%	15 729
Tianyu	1 215	15.18%	10 912
Standard Wool	1 117	13.95%	15 476
Stucken & Co	1 071	13.38%	8 327
Segard Masurel	443	5.53%	4 134
New England SA	83	1.04%	1 749

*	Y٦	ΓD	- '	Y	ear	to	Dat	e

Broker List	Catalogue Offering	Sold (YTD)
ВКВ	4 967	38 750
CMW	2 651	21 757
JLW	589	1 299
MAS	585	4 119
QWB	-	3 150
VLW	-	1 068

TOP 5	Producer	
R264.10	DEWING FARMS (PTY) LTD, CATHCART	RWS
R252.00	DEWING FARMS (PTY) LTD, CATHCART	RWS
R236.10	DEWING FARMS (PTY) LTD, CATHCART	RWS
R232.10	DEWING FARMS (PTY) LTD, CATHCART	RWS
R232.00	DEWING FARMS (PTY) LTD, CATHCART	RWS

COMMENT

The wool market recorded overall increases due to strong demand. 20.5 micron and stronger RWS wool regained market value. The next sale, CAT11, will take place on the 27th of October 2021, approximately ± 8 059 bales.

